





World sweet home

Open the door to an ever-changing panorama

Let new discoveries and adventures get your imagination started. With Rimor, the whole world is now your home. We have been building motorhomes and vans for over 40 years, taking inspiration from the place closest to us to make sure you're as comfortable as possible. Functional and welcoming, spacious and comfortable, vehicles that are a true expression of design and all-Italian production.

Rediscover freedom of movement at the seaside and in the mountains, in the city and the countryside. With Rimor motorhomes and vans you'll feel at home, wherever you choose to go.



Your madeto-measure adventure

All the fun you want in a compact size

Horus is the perfect choice for those who love living on the road. Its agility and extreme manoeuvrability make it the perfect vehicle for outdoor enthusiasts, with no limits to their imagination... or age. The four models feature three different sleeping solutions to suit all needs, and can accommodate up to 5 people.

A new idea of movement, able to combine comfort with the appetite for adventure. You'll feel the thrill of experiencing nature from a privileged position, which only opening the tailgate onto a breathtaking panorama can provide. With Horus, wonder has no limits. Take the first step towards what you desire.



Double bed HORUS 38

Double superimposed bunk beds HORUS 45

Twin beds HORUS 66 HORUS 95

A dinette to live your way

Horus offers everything you need to experience adventure, and more. Starting with the configurations. You can transform Horus 66 with just a few movements: its rear zone changes from a garage for your passions into a comfy sleeping area... into a cozy lounge. Horus 38 has a comfortable transverse double bed and foldable base. Horus 45 features a fully modular overlapping double bed. Horus 95 offers you a twin bed solution with pneumatic slatted bases.

Its characteristics adapt to your style – the new wall units have a decorative 3D touch effect and a convenient push/pull opening system. The upholstery is outdoor lover-approved thanks to durable, washable and water-repellent microfibre. There's also a functional storage system that saves you even when you're on the most winding of roads.

- New height adjustable car headrests
- 2 Driver's cabin blackout blind as standard
- 3 Sliding blinds with integrated fly-screen
- 4 Panoramic windows with comfortable sliding opening handle










- 5 Storage compartments with elastic bands
- Interior wardrobe lighting and adjustable reading lights
- Removable smart table with extension which can be used as an outdoor table
- 8 90 L compressor fridge mounted at eye-level for easy access
- Electric access step with safety system connected to the dashboard
- External water supply with shower as standard













Other features: Combi Gas heating system as standard, 220/230 V sockets in both kitchen and dinette, USB outlets in both living and sleeping areas, Isofix attachment points (optional), large storage compartments above the driver's cabin, cabinets with push/pull opening, rear heating with dedicated vents, dinette which transforms into an extra bed,high-density comfort mattresses with removable covers which are anatomical and hypo-allergenic

Horus 38

The double bed option gives you up to 192 cm of space for a comfortable sleep – all in under 6 metres. With the Horus 38, you can decide every day where to start your day, among the vineyards in the countryside or right outside a beautiful city.

- A **comfortable double bed** leaves space for storing luggage and bicycles with a simple gesture.
- The kitchen and seating area can be adapted to suit your daily needs thanks to the kitchen extension and the removable smart table with extension, which can also be used as an outdoor table.











HORUS 38





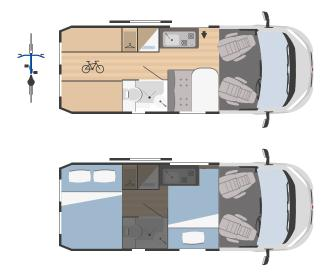












MECHANICAL UNIT	
Engine	Fiat Ducato
Wheelbase (mm)	4035
Displacement (L)	2,2
Maximum power (kW-HP)	88 - 140
Radio	on request

DIMENSIONS AND WEIGHTS	
Outside length (mm)	5998
Outside width - inside width (mm)	2050 - 1850
Maximum outside height - inside height (mm)	2659 - 1875
Certified seats	4
Declared weight in running order (kg)***	2824
Maximum overall weight (kg)***	3500
Increased maximum overall weight (kg)	nd

BEDS	
Berths	3
Assemblable Berths	1
Centre dinette single bed	1150 x 1820 (1400)
Double bed rear sitting area	-
Rear single bed	-
Rear double bed	1350 x 1920

TANKS	
Drinking water (inside)***	20 + 65 l.
Waste water tank	90 I.
Antifreeze tank	on request
Gas tank	(1+1) x 11:13 kg

EQUIPMENT	
Cabin swivel seats	\checkmark
Panoramic porthole living are	ea ✓
Gas heater	Combi C4
Water heater	Combi C4
Driver's cabin blackout blind	\checkmark
Fridge	90 l. (141 l. on request)
Nr. burners hob	2
Extractor hood	-
Oven	on request (NO Fridge 141 I.)
Entrance door with fly screen	on request
TV-holder	on request
Roof rack with ladder	on request
Service battery	on request
Cabin seat covers	on request
Bicycle rack	on request
Alarm system	on request
Outside entrance door lamp	on request
Tow bar	on request

^{***}for legal information about the weights see page 25



HORUS 45

Horus 45 adapts perfectly to every idea of travel and company, from family holidays to sports weekends with friends. Three different sleeping solutions at your disposal – one with a lower quickfolding base and an upper bed; another with upper modular bed that can sleep 1 or 2, and another with lower bed and fully removable upper bed.

- Total freedom of choice between sleeping berths and storage space ready for any new destination.
- Whether your travelling companion is your better half, a couple of friends or the whole family, Horus 45 has always got room for everyone, including your comfort.

















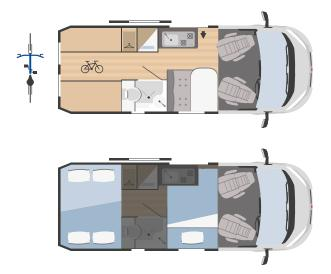












MECHANICAL UNIT	
Engine	Fiat Ducato
Wheelbase (mm)	4035
Displacement (L)	2,2
Maximum power (kW-HP)	88 - 140
Radio	on request

DIMENSIONS AND WEIGHTS	
Outside length (mm)	5998
Outside width - inside width (mm)	2050 - 1850
Maximum outside height - inside height (mm)	2659 - 1875
Certified seats	4
Declared weight in running order (kg)***	2831
Maximum overall weight (kg)***	3500
Increased maximum overall weight (kg)	nd

BEDS	
Berths	5
Assemblable Berths	1
Centre dinette single bed	1150 x 1820 (1400)
Double bed rear sitting area	-
Rear single bed	-
Rear double bed	n.2: 1350 x 1860

TANKS	
Drinking water (inside)***	20 + 65 l.
Waste water tank	90 l.
Antifreeze tank	on request
Gas tank	(1+1) x 5:6 kg

EQUIPMENT	
Cabin swivel seats	✓
Panoramic porthole living a	rea 🗸
Gas heater	Combi C4
Water heater	Combi C4
Driver's cabin blackout blin	d ✓
Fridge	90 l. (141 l. on request)
Nr. burners hob	2
Extractor hood	-
Oven	on request (NO Fridge 141 I.)
Entrance door with fly scre	en on request
TV-holder	on request
Roof rack with ladder	on request
Service battery	on request
Cabin seat covers	on request
Bicycle rack	on request
Alarm system	on request
Outside entrance door lam	p on request
Tow bar	on request

^{***}for legal information about the weights see page 25



HORUS 66

Change your way of living the adventure. The new entry designed for people who travel on their own or as a couple. Horus 66 allows you to live your adventure to the fullest. Its agility and easy manoeuvrability make it the perfect vehicle for lovers of the outdoors and poses no limits to the imagination.

- With just a few movements you can transform its spaces: the rear zone transforms from a garage for your passions into a **comfy sleeping area** ... into a **large, cozy lounge**.
- The **kitchen** will be another surprise, **with the combined hob with oven and grill.**















Horus





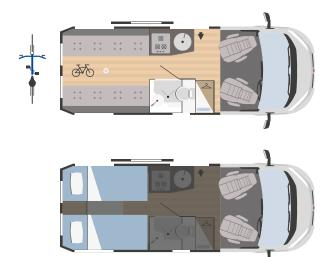












MECHANICAL UNIT	
Engine	Fiat Ducato
Wheelbase (mm)	4035
Displacement (L)	2,2
Maximum power (kW-HP)	88 - 140
Radio	on request

DIMENSIONS AND WEIGHTS	
Outside length (mm)	5998
Outside width - inside width (mm)	2050 - 1850
Maximum outside height - inside height (mm)	2659 - 1875
Certified seats	2
Declared weight in running order (kg)***	2797
Maximum overall weight (kg)***	3500
Increased maximum overall weight (kg)	nd

BEDS	
Berths	2
Assemblable Berths	0
Centre dinette single bed	-
Double bed rear sitting area	with extension: 1950 x 1920
Rear single bed	960 x 1950 960 x 1950
Rear double bed	-

TANKS	
Drinking water (inside)***	20 + 60 l.
Waste water tank	90 l.
Antifreeze tank	on request
Gas tank	25 kg (GPL Tank)

EQUIPMENT	
Cabin swivel seats	\checkmark
Panoramic porthole living area	-
Gas heater	Webasto AirTop Evo 4000
Water heater	boiler 8 l.
Driver's cabin blackout blind	\checkmark
Fridge	90 l. (141 l. on request)
Nr. burners hob	3
Extractor hood	-
Oven	\checkmark
Entrance door with fly screen	on request
TV-holder	on request
Roof rack with ladder	on request
Service battery	on request
Cabin seat covers	on request
Bicycle rack	on request
Alarm system	on request
Outside entrance door lamp	on request
Tow bar	on request

^{***}for legal information about the weights see page 25



HORUS 95

The perfect choice for anyone who loves their personal space. The two twin beds in the rear provide loads of liveability and personal comfort, as does the dinette that converts into a bed in a few simple steps. The compact, spacious kitchen and the practical pull-out table of the Horus 95 give you the freedom to decide between a toast under the stars and a gourmet dinner, no matter when or where.

- Twin bed divider with steps. By night, a handy step for climbing into bed, by day it acts as a divider that ensures that everything stays in place in case of emergency braking during your journey
- New thermoformed swivelling bathroom washbasin to ensure space for every need (toilet/ shower)











Horus





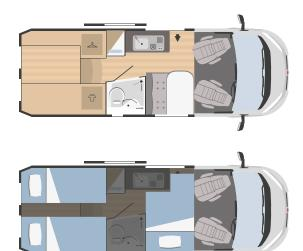












MECHANICAL UNIT	
Engine	Fiat Ducato
Wheelbase (mm)	4035XL
Displacement (L)	2,2
Maximum power (kW-HP)	88 - 140
Radio	on request

DIMENSIONS AND WEIGHTS	
Outside length (mm)	6363
Outside width - inside width (mm)	2050 - 1850
Maximum outside height - inside height (mm)	2659 - 1875
Certified seats	4
Declared weight in running order (kg)***	2905
Maximum overall weight (kg)***	3500
Increased maximum overall weight (kg)	nd

BEDS	
Berths	3
Assemblable Berths	1
Centre dinette single bed	1100 x 1820 (1400)
Double bed rear sitting area	-
Rear single bed	800 x 1900 800 x 1900
Rear double bed	with extension: 1300 x 1920

TANKS	
Drinking water (inside)***	20 + 65 l.
Waste water tank	90 l.
Antifreeze tank	on request
Gas tank	(1+1) x 11:13 kg

EQUIPMENT	
Cabin swivel seats	✓
Panoramic porthole living a	rea 🗸
Gas heater	Combi C4
Water heater	Combi C4
Driver's cabin blackout blin	d ✓
Fridge	90 l. (141 l. on request)
Nr. burners hob	2
Extractor hood	-
Oven	on request (NO Fridge 141 I.)
Entrance door with fly scre	en on request
TV-holder	on request
Roof rack with ladder	on request
Service battery	on request
Cabin seat covers	on request
Bicycle rack	on request
Alarm system	on request
Outside entrance door lam	p on request
Tow bar	on request

^{***}for legal information about the weights see page 25



Mechanical unit

Safety and reliability in the driving seat

Fiat Ducato X250



As standard:

- Plus-comfortable seating with "Captain Chair": built-in headrests, an even broader back and two armrest with height and incline adjustment.
- Cruise control
- Double airbag
- Central locking
- Radio and speaker attachments
- Electric windows
- Electric rear-view mirrors
- ABS (anti-lock braking system)
- Side mirror-integrated DAB antenna, standard

Fabrics

Horus



Noisette (Standard)



Legal information about the weights

Mass in running order

The mass in running order of the type-approved vehicle includes: driver, fuel tank filled to 90% of its capacity, clean water tank filled to 20 I (using the special discharge valve) and gas cylinders (max. 15 kg) filled to 90% of their capacity.

The calculated mass in running order has a tolerance of +/- 5% compared to that of point (b) defined at the time of type-approval. Everything not included in the vehicle's standard version, both living pod and chassis, increases the weight in running order with the consequent reduction in the useful load up to the possible reduction of the total number of belted seats compared the type-approved ones.

The available useful load is the difference between the maximum mass permitted with full load and the mass in running order plus the weight of the passengers. It is therefore advisable at the time of purchase to pay special attention to the weight of the optionals you intend to install on the vehicle.

Overall mass

The overall mass is the total mass of the vehicle that must not be exceeded.

Potable water tank while driving

The clean water tank must contain 20 litres of water, using the supplied discharge taps, when the vehicle is in running order.

The technical data and vehicle characteristics, as set forth in this catalogue, are purely indicative in nature. The manufacturer and distributor cannot be held liable in the event of changes made for any reason during the seasonr.



Continue your trip with Rimor online. Follow all our activities on our blog, Facebook and Instagram. Share all your adventures with us on social media with #Rimor



